

Totals

2010-2011 GMT Reports for District (or Undistricted) District 308 A2 MALAYSIA

60

40 20

0

-20

-40

-60

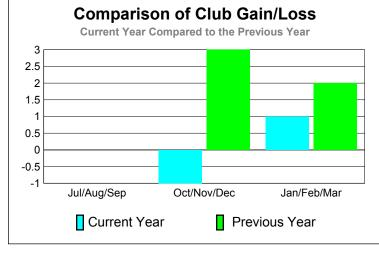
Jul/Aug/Sep

Current Year

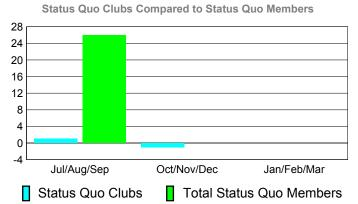
GMT: Doctor DATUK K NAGARATN. Location: MALAYSIA

<u> </u>									
		<u>Club</u> 201		<u>Clubs</u> 2009-2010					
Month	New Club Goal	Actual New <u>Clubs</u>	Actual Dropped <u>Clubs</u>	Gain/ Loss of <u>Clubs</u>	Gain/ Loss of <u>Clubs</u>				
Jul/Aug/Sep	1	0	0	0	0				
Oct/Nov/Dec	1	0	-1	-1	3				
Jan/Feb/Mar	1	0	1	1	2				

Club Results 2010-2011 Goal, New, Dropped, Gain/Loss 12 0.8 0.4 -0.4 -0.8 -1.2 Jul/Aug/Sep Oct/Nov/Dec Jan/Feb/Mar Goal Actual Gain Loss Dropped

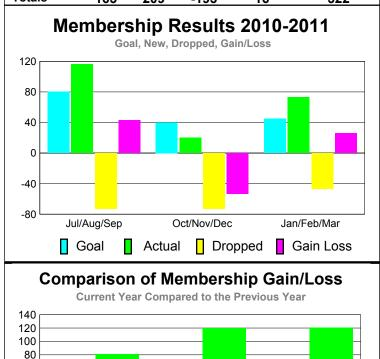


YTD Status Quo Clubs 2010-2011



MEMBERSHIP **Membership** Results <u>Membership</u> 2010-2011 2009-2010 Gain/ Net **Actual** Actual Gain/ Memb New **Dropped** Loss of Loss of Month Goal Memb **Memb** Memb Memb Jul/Aug/Sep 80 43 116 -73 81 Oct/Nov/Dec 40 20 -73 -53 120 Jan/Feb/Mar 45 73 -47 26 121 Totals 165 209 -193 16 322

GMT CA: 5

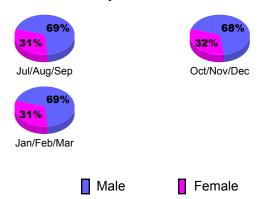


Gender Comparison 2010-2011

Oct/Nov/Dec

Jan/Feb/Mar

Previous Year



Jan/Feb/Mar

0

Jul/Aug/Sep

Actual

Goal

0

Totals

2010-2011 GMT Reports for District (or Undistricted) District 308 A2 BRUNEI

GMT: Doctor DATUK K NAGARATN, Location: BRUNEI GMT CA: 5

CLUBS **Club Results** <u>Clubs</u> 2009-2010 2010-2011 New **Actual Actual** Gain/ Gain/ Club New Dropped Loss of Loss of Month Goal Clubs Clubs Clubs Clubs Jul/Aug/Sep 0 0 0 0 0 Oct/Nov/Dec 0 0 0 0 0

0

0

0

0

0

0

Jan/Feb/Mar

0

-0.4 -0.8

-1.2

-1.6

-2

Jul/Aug/Sep

Current Year

Gain Loss


Club Results 2010-2011 Goal, New, Dropped, Gain/Loss							
6							
4							
2							
0							
-2							
-4							
-6							

Oct/Nov/Dec

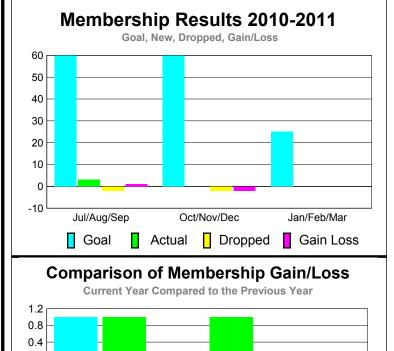
Dropped

Comparison of Club Gain/Loss Current Year Compared to the Previous Year 6 4 2 0 -2 -4 -6 Jul/Aug/Sep Oct/Nov/Dec Jan/Feb/Mar Current Year Previous Year

YTD Status Quo Clubs 2010-2011



T TO I TE I	Sin GA: V							
<u> MEMBERSHIP</u>								
	<u> </u>	<u> Member</u>	<u>Membership</u>					
		201	2009-2010					
	Net	Actual	Actual	Gain/	Gain/			
	Memb	New	Dropped	Loss of	Loss of			
Month	<u>Goal</u>	<u>Memb</u>	<u>Memb</u>	<u>Memb</u>	<u>Memb</u>			
Jul/Aug/Sep	60	3	-2	1	1			
Oct/Nov/Dec	60	0	-2	-2	1			
Jan/Feb/Mar	25	0	0	0	-1			
Totals	145	3	-4	-1	1			



Gender Comparison 2010-2011

Oct/Nov/Dec

Jan/Feb/Mar

Previous Year

